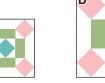


## #11 Nurture Block Designed By Lissa Alexander

www.modalissa.com





С

unfinished size: 3 ½" x 3 ½"

unfinished size: unfinished size: 6 ½" x 6 ½" 9 ½" x 9 ½"



Cutting:		3" Block	6" Block	9" Block
Background	A	4 - 1" x 1 ½" rectangles	4 - 1 1/2" x 2 1/2" rectangles	4 - 2" x 3 ½" rectangles
	В	20 - 1" squares	20 - 1 ½" squares	20 - 2" squares
Print #1	C	4 - 1 1⁄2" squares	4 - 2 ½" squares	4 - 3 1⁄2" squares
Print #2	D	4 - 1" x 1 ½" rectangles	4 - 1 1/2" x 2 1/2" rectangles	4 - 2" x 3 ½" rectangles
Print #3	E	1 - 1 ½" square	1 - 2 ½" square	1 - 3 ½" square

Use 1/4" seams and press as arrows indicate throughout. Sizes listed as (3" size) [6" size] {9" size}

## Block Assembly:

Draw a diagonal line on the wrong side of the Fabric B squares.

With right sides facing, layer Fabric B squares on opposite corners of a Fabric C square.

Stitch on the drawn lines and trim 1/4" away from the seams.





Repeat on the remaining corners.

Corner Unit should measure

(1 <sup>1</sup>/<sub>2</sub>" x 1 <sup>1</sup>/<sub>2</sub>") [2 <sup>1</sup>/<sub>2</sub>" x 2 <sup>1</sup>/<sub>2</sub>"] {3 <sup>1</sup>/<sub>2</sub>" x 3 <sup>1</sup>/<sub>2</sub>"}.





Assemble one Fabric A rectangle and one Fabric D rectangle. Press open.

Side Unit should measure

Α

 $(1 \ \frac{1}{2}'' \times 1 \ \frac{1}{2}'') \ [2 \ \frac{1}{2}'' \times 2 \ \frac{1}{2}''] \ \{3 \ \frac{1}{2}'' \times 3 \ \frac{1}{2}''\}.$ 



With right sides facing, layer Fabric B squares on opposite corners of the Fabric E square.

\_ \_ \_ \_ \_ \_ \_ \_ \_ \_ \_ \_ \_

Stitch on the drawn lines and trim 1/4" away from the seams.





Repeat on the remaining corners.

Center Unit should measure

(1 ½" x 1 ½") [2 ½" x 2 ½"] {3 ½" x 3 ½"}.



• 1 of 2 • •







Designed By Lissa Alexander

.

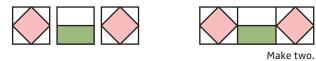
www.modalissa.com

Assemble two Corner Units and one Side Unit.

Press open.

Outer Unit should measure

(1 <sup>1</sup>/<sub>2</sub>" x 3 <sup>1</sup>/<sub>2</sub>") [2 <sup>1</sup>/<sub>2</sub>" x 6 <sup>1</sup>/<sub>2</sub>"] {3 <sup>1</sup>/<sub>2</sub>" x 9 <sup>1</sup>/<sub>2</sub>"}.

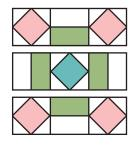


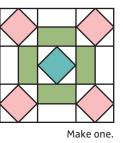
Assemble Block.

Press open.

Nurture Block should measure

(3 ½" x 3 ½") [6 ½" x 6 ½"] {9 ½" x 9 ½"}.





\_\_\_\_\_

Copyright 2022 Fat Quarter Shop, LLC. All rights reserved. Duplication of any kind is prohibited. This pattern may be used for personal purposes only and may not be reproduced without the express written permission from the Fat Quarter Shop. These patterns may not be used for commercial purposes.

 $\bullet \bullet \bullet \bullet \bullet \bullet \bullet \bullet \bullet \bullet$